

22-23 Climate Survey for Students

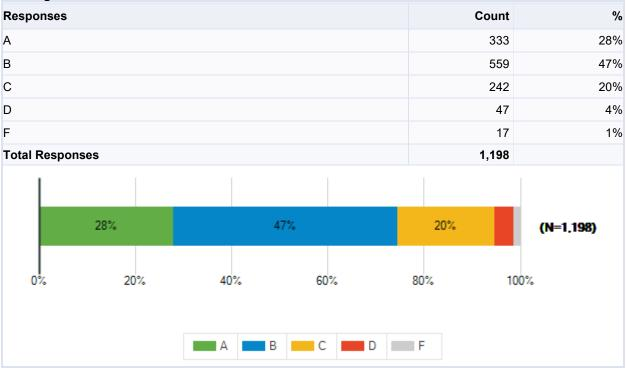
Survey Results

Fulshear High School

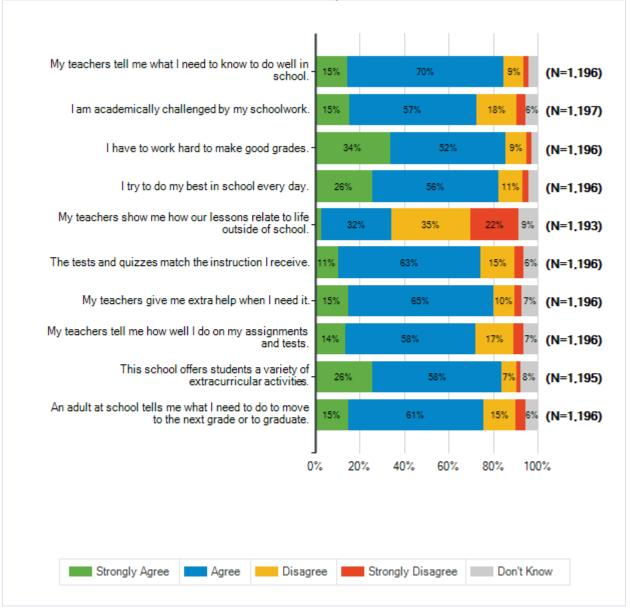
Lamar Consolidated ISD February 1 - March 21, 2023



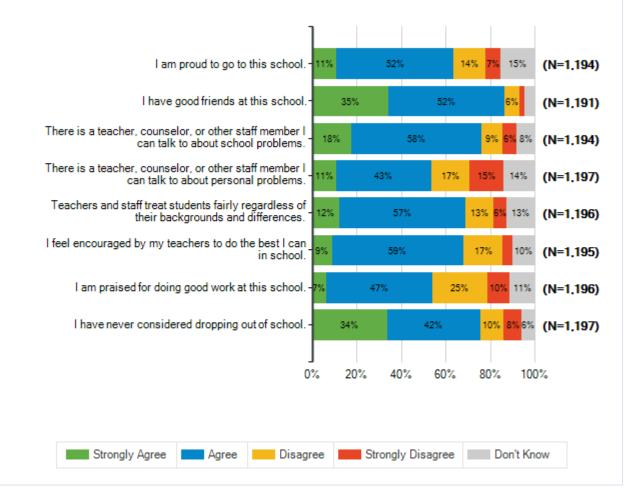
Students receive grades of A, B, C, D or F to report the quality of their work. What grade would you give the overall quality of the education at your school? On this scale, A represents outstanding, C is average and F is failing.



&n	bsp						
Ho	w strongly do you agree or d	lisagree wit	h each of th	e following sta	atements?		
		Strongly Agree	Agree	Disagree	Strongly Disagree	Don't Know	Total Responses
	My teachers tell me what I	174	838	109	23	52	
(a)	need to know to do well in school.	15%	70%	9%	2%	4%	1,196
		183	686	216	46	66	
b)	I am academically challenged by my schoolwork.	15%	57%	18%	4%	6%	1,197
		405	620	111	25	35	
(c)	I have to work hard to make good grades.	34%	52%	9%	2%	3%	1,196
		310	673	130	33	50	
(d)	I try to do my best in school every day.	26%	56%	11%	3%	4%	1,196
	My teachers show me how	36	376	418	258	105	
e)	our lessons relate to life outside of school.	3%	32%	35%	22%	9%	1,193
	The trate and miner a match	128	759	184	49	76	
(f)	The tests and quizzes match the instruction I receive.	11%	63%	15%	4%	6%	1,196
		182	774	115	36	89	
(g)	My teachers give me extra help when I need it.	15%	65%	10%	3%	7%	1,196
	My teachers tell me how well	164	697	202	54	79	
h)	I do on my assignments and tests.	14%	58%	17%	5%	7%	1,196
	This school offers students a	310	692	81	20	92	
(i)	variety of extracurricular activities.	26%	58%	7%	2%	8%	1,195
	An adult at school tells me	178	725	174	51	68	
(j)	what I need to do to move to the next grade or to graduate.	15%	61%	15%	4%	6%	1,196



&n	lbsp						
Но	w strongly do you agree or d	lisagree wit	h each of th	e following sta	atements?		
		Strongly Agree	Agree	Disagree	Strongly Disagree	Don't Know	Total Responses
	I am proud to go to this	133	625	169	85	182	
(a)	school.	11%	52%	14%	7%	15%	1,194
	I have good friends at this	411	620	76	29	55	
(b)	school.	35%	52%	6%	2%	5%	1,191
	There is a teacher, counselor,	213	697	111	74	99	
(c)	or other staff member I can talk to about school problems.	18%	58%	9%	6%	8%	1,194
	There is a teacher, counselor, or other staff member I can	131	512	204	180	170	
(d)	talk to about personal problems.	11%	43%	17%	15%	14%	1,197
	Teachers and staff treat students fairly regardless of	145	678	150	70	153	
(e)	their backgrounds and differences.	12%	57%	13%	6%	13%	1,196
	I feel encouraged by my	109	705	208	54	119	
(f)	teachers to do the best I can in school.	9%	59%	17%	5%	10%	1,195
	I am praised for doing good	79	567	297	119	134	
(g)	I am praised for doing good work at this school.	7%	47%	25%	10%	11%	1,196
	I have never equidered	404	502	123	96	72	
(h)	I have never considered dropping out of school.	34%	42%	10%	8%	6%	1,197

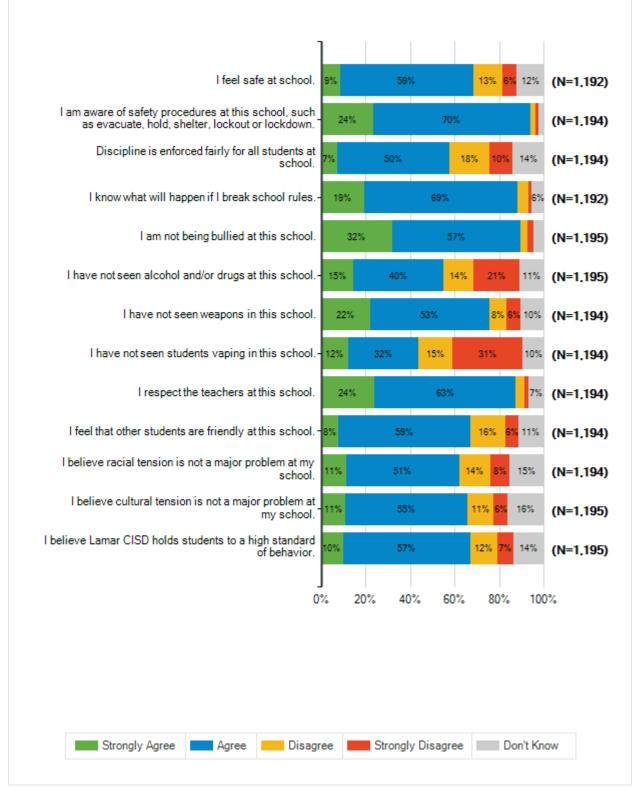


Ho	w strongly do you agree or d	lisagree wit	h each of the	following st	atements?		
		Strongly Agree	Agree	Disagree	Strongly Disagree	Don't Know	Total Response
	I receive support that	68	641	250	66	170	_
(a)	addresses my individual needs.	6%	54%	21%	6%	14%	1,195
	I receive the support I need to	109	746	177	63	100	
b)	prepare for the next grade level/life after high school.	9%	62%	15%	5%	8%	1,195
		111	782	142	33	125	
c)	My teacher(s) is/are available when needed.	9%	66%	12%	3%	10%	1,193
		142	675	205	77	95	
d)	I adapt to changes easily.	12%	57%	17%	6%	8%	1,194
		125	637	266	88	80	
e)	I handle frustrations well.	10%	53%	22%	7%	7%	1,196
	I can complete all my	166	655	225	72	78	
(f)	assignments in a timely manner.	14%	55%	19%	6%	7%	1,196
	I receive support that addres	ses my indiv	idual needss	% 54%	21	1% <mark>6%</mark> 14% ((N=1,195)
	I receive the support I ne grade le	ed to prepare evel/life after l	for the next high school.	1%	62%	15% 8%	(N=1,195)
	My teacher(s) is/ar	e available w	hen needed s	1%	66%	12% 10% ((N=1,193)
	1	adapt to cha	nges easily 1	12%	57%	17% <mark>6%</mark> 8% ((N=1,194)
		l handle frust	rations well 1	0% 53	3%	22% 7% 7% ((N=1,196)
	I can complete all my assign	ments in a tim	ely manner	14%	55%	19% <mark>6%</mark> 7%	(N=1,196)
			0	20%	40% 60%	80% 100%	

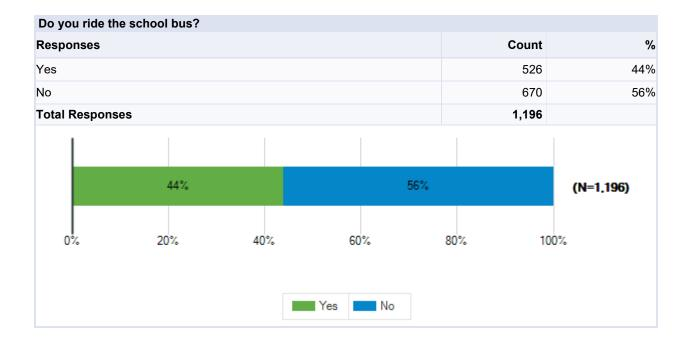
	w strongly do you agree or d	isagree wit	h each of the	following sta	tements?		
		Strongly Agree	Agree	Disagree	Strongly Disagree	Don't Know	Total Response
	A principal, teacher, guidance counselor, or college & career	86	501	316	179	113	
(a)	facilitator has given me advice on how to apply for scholarships.	7%	42%	26%	15%	9%	1,195
	A principal, teacher, guidance counselor, or college & career facilitator has given me	73	560	290	153	120	
b)	advice on how to get into college or workforce development programs.	6%	47%	24%	13%	10%	1,196
	A principal, teacher, guidance counselor, or college & career	75	568	290	136	127	
(c)	facilitator has explored post- high school career and education paths with me.	6%	47%	24%	11%	11%	1,196
	A principal, teacher, guidanc			47%	26%	15% 0%	N-1 10E)
	A principal, teacher, guidanc career facilitator has given into college or workforce A principal, teacher, guidanc	ven me advic apply for so e counselor, me advice of e developmen e counselor,	e on how to -7 cholarships. or college & n how to get -s t programs. or college &	47%	26%	13% 10% ((N=1,195) (N=1,196)
	A principal, teacher, guidanc career facilitator has given into college or workforce A principal, teacher, guidanc career facilitator has e	ven me advic apply for so e counselor, me advice of e developmen e counselor,	ce on how to - 75 cholarships. or college & n how to get - 55 it programs. or college & high school - 55	47%	24%	13% 10% ((N=1,196) (N=1,196)

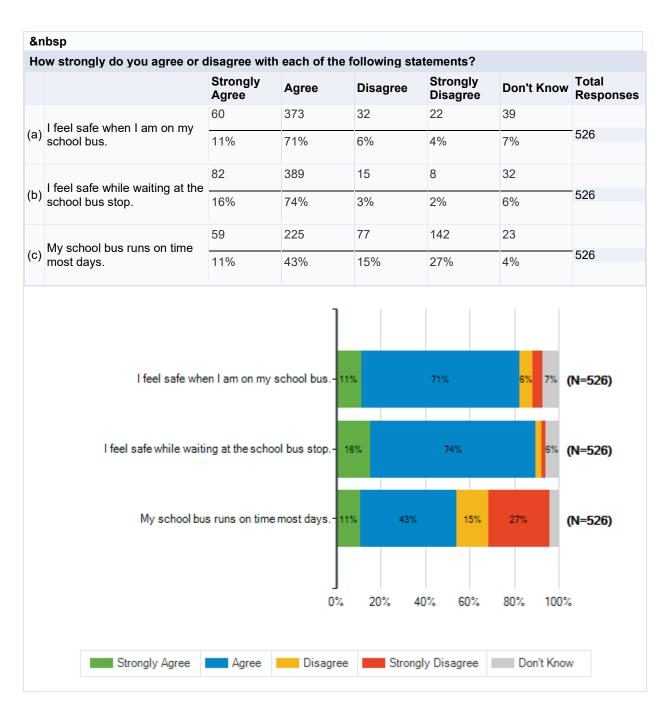
	w strongly do you agree or o	lisagree wit	h each of the	following sta	atements?		
		Strongly Agree	Agree	Disagree	Strongly Disagree	Don't Know	Total Responses
	My paranta/guardiana aaly ma	383	690	63	20	35	
(a)	My parents/guardians ask me about my day at school.	32%	58%	5%	2%	3%	1,191
	My parents/guardians	174	603	259	88	70	
(b)	participate in school activities with me.	15%	51%	22%	7%	6%	1,194
	My parents/guardians communicate with my	151	547	261	73	162	
(c)	teachers about how I am doing in school.	13%	46%	22%	6%	14%	1,194
	My parents/guardians or other family members help	254	672	131	65	71	
(d)	me with my homework if I ask.	21%	56%	11%	5%	6%	1,193
	My parents/guardians ask m My parents/guardians parti	-					N=1,191)
			with me.	15% 5	1%	22% 7% 6% (N=1,194)
	My parents/guardians comm about	unicate with r how I am doin	ny teachers g in school. ⁻	3% 461	6 22'	% <mark>6%</mark> 14% (N=1,194)
	My parents/guardians or other w	family memb ith my homev		21%	56%	11% 6% (N=1,193)
				21%	56%	11% 6% (N=1,193)
					56%	11% 6% (80% 100%	

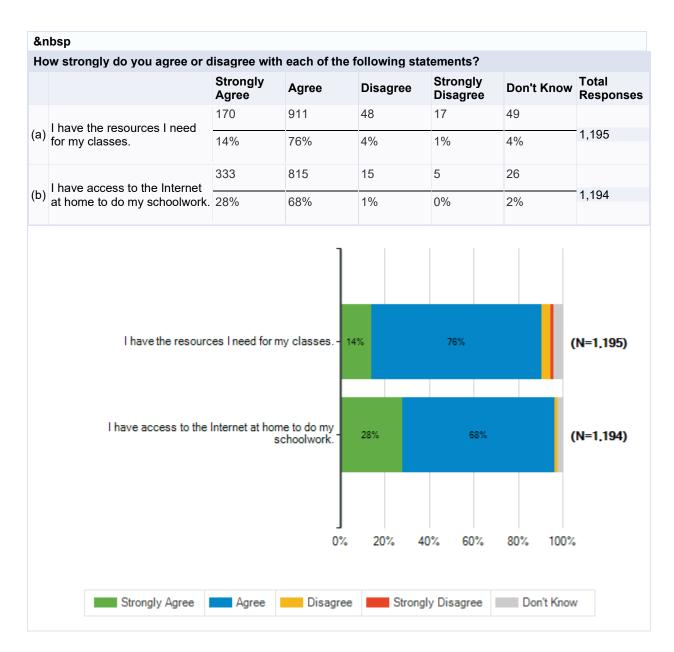
	bsp w strongly do you ogroe or d		a agab of th	o following -t	tomorto?		
но	w strongly do you agree or d	Strongly Agree	Agree	Disagree	Strongly Disagree	Don't Know	Total Responses
		106	709	155	77	145	
(a)	I feel safe at school.	9%	59%	13%	6%	12%	1,192
	I am aware of safety procedures at this school,	282	840	28	13	31	
(b)	such as evacuate, hold, shelter, lockout or lockdown.	24%	70%	2%	1%	3%	1,194
		86	601	215	124	168	
(c)	Discipline is enforced fairly for all students at school.	7%	50%	18%	10%	14%	1,194
	I know what will happen if I	232	818	58	18	66	
(d)	break school rules.	19%	69%	5%	2%	6%	1,192
	I am not being builted at this	385	684	38	31	57	
(e)	I am not being bullied at this school.	32%	57%	3%	3%	5%	1,195
	I have not seen alcohol	174	482	164	247	128	
(f)	and/or drugs at this school.	15%	40%	14%	21%	11%	1,195
	I have not seen weapons in	267	635	92	77	123	
(g)	this school.	22%	53%	8%	6%	10%	1,194
	I have not each students	146	379	181	374	114	
(h)	I have not seen students vaping in this school.	12%	32%	15%	31%	10%	1,194
		289	753	48	24	80	
(i)	I respect the teachers at this school.	24%	63%	4%	2%	7%	1,194
		93	706	187	71	137	
(j)	I feel that other students are friendly at this school.	8%	59%	16%	6%	11%	1,194
	I believe racial tension is not	135	606	169	101	183	
(k)	a major problem at my school.	11%	51%	14%	8%	15%	1,194
	I believe cultural tension is	132	656	137	77	193	
(I)	not a major problem at my school.	11%	55%	11%	6%	16%	1,195
	I believe Lamar CISD holds	119	681	148	82	165	
m)	students to a high standard of behavior.	10%	57%	12%	7%	14%	1,195

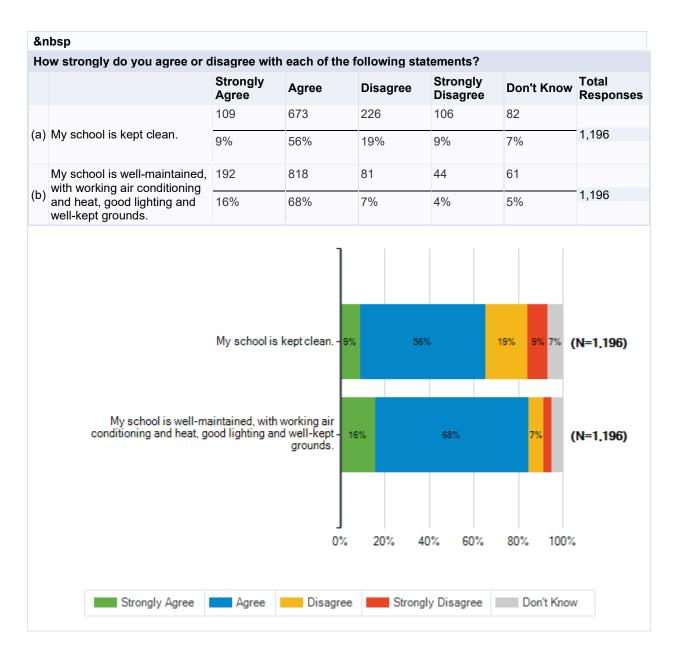


	llying						
		Strongly Agree	Agree	Disagree	Strongly Disagree	Don't Know	Total Responses
	If I tell a teacher or other adult that someone is bullying me,	126	624	137	62	243	
a)		11%	52%	11%	5%	20%	1,192
	Students here make it clear	71	491	280	146	206	
b)	that bullying is not tolerated.	6%	41%	23%	12%	17%	1,194
	Teachers here make it clear	165	661	154	70	144	
c)	that bullying is not tolerated.	14%	55%	13%	6%	12%	1,194
	If I tell a teacher or ot bullying me, that person v			1% 50	2% 11	% 20% (N=1.192)
		will do sometl	ning to help. ⁻¹	1% 5% % 41%	2% 119 23%		N=1,192) N=1,194)
	bullying me, that person v	will do someth t clear that bu	hing to help. ⁻¹ Ilying is not tolerated51			12% 17% (
	bullying me, that person v Students here make it	will do someth t clear that bu	hing to help. ⁻¹ Ilying is not tolerated. ^{-st}	6 41%	23%	12% 17% (N=1.194)
	bullying me, that person v Students here make it	will do someth t clear that bu	hing to help. ⁻¹ Ilying is not tolerated. ^{-st}	% 41% 14%	23%	12% 17% (N=1.194) N=1.194)





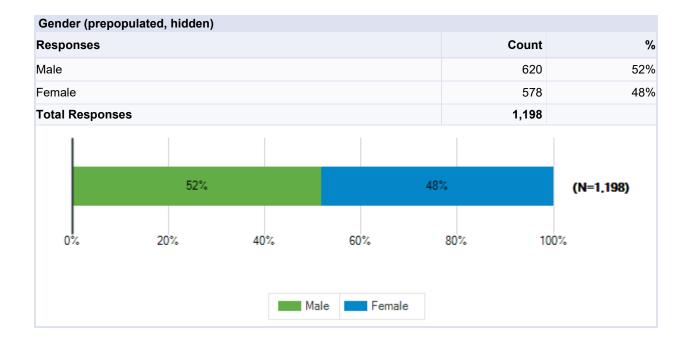


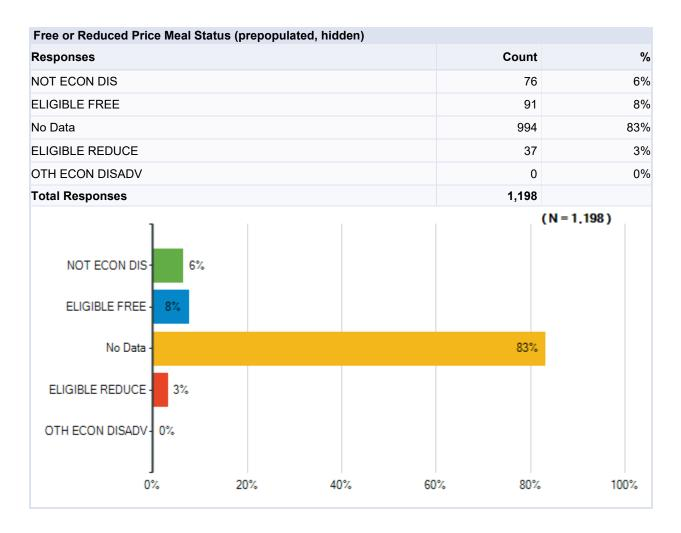


		Strongly Agree	Agree	Disagree	Strongly Disagree	Don't Know	Total Responses
	All students have equitable	142	770	96	39	149	
a)	access and opportunity to succeed.	12%	64%	8%	3%	12%	1,196
	The district distributes	92	701	84	32	287	
b)	resources equitably to all schools in the district.	8%	59%	7%	3%	24%	1,196
	The campus equitably represents students and	114	768	64	33	215	
(c)	families of diverse backgrounds.	10%	64%	5%	3%	18%	1,194
	Curriquium motoriala ara	95	650	107	56	285	
d)	Curriculum materials are culturally diverse.	8%	54%	9%	5%	24%	1,193
	All students have equitable	access and o	pportunity to	12%	64%	8% 12%	(N=1,196)
	-		succeed.	12%	64%	8% 12%	(N=1.196)
	All students have equitable The district distribute	s resources ea	succeed.		64% 3% 71		(N=1,196) (N=1,196)
	-	s resources ea schools in sents students	quitably to all n the district.			% 24%	
	The district distribute	s resources er schools i sents students of diverse b	autably to all n the district and families ackgrounds1	% 59 0%	9% 79 64%	% 24% 18%	(N=1.196)
	The district distribute The campus equitably repres	s resources er schools i sents students of diverse b	autably to all n the district and families ackgrounds1	% 59 0%	9% 7 9 64%	% 24% 18%	(N=1.196) (N=1.194)
	The district distribute The campus equitably repres	s resources er schools i sents students of diverse b	autably to all n the district and families ackgrounds1	% 5% 0% % 54	9% 7 9 64%	% 24% 18%	(N=1,196) (N=1,194) (N=1,193)

	inking about your school, ho						
		Strongly Agree	Agree	Disagree	Strongly Disagree	Don't Know	Total Response
	School leaders and staff at	156	790	37	22	189	
a)	my school are welcoming to families of all cultures.	13%	66%	3%	2%	16%	1,194
	School leaders and staff at	145	779	45	26	199	
b)	my school are welcoming to families of all economic backgrounds.	12%	65%	4%	2%	17%	1,194
	School leaders and staff at	152	787	36	24	194	
c)	my school are welcoming to families of all races/ethnicities.	13%	66%	3%	2%	16%	1,193
	School leaders and staff at	160	766	35	23	208	
d)	my school are welcoming to families of all religions.	13%	64%	3%	2%	17%	1,192
	School leaders and staff at	162	776	44	21	191	
e)	my school are welcoming to families who speak languages other than English.	14%	65%	4%	2%	16%	1,194
	School leaders and staff at my		velcoming to all cultures.	13%	66%	16% ((N=1,194)
	School leaders and staff at my families of al			12%	65%	17% ((N=1,194)
	School leaders and staff at my familie	school are w es of all races	elcoming to /ethnicities.	13%	66%	16% ((N=1,193)
	School leaders and staff at my	school are w families of a	velcoming to all religions.	13%	64%	17% ((N=1,192)
	School leaders and staff at my families who speak lang	school are w uages other th	velcoming to han English.	14%	65%	16% ((N=1,194)
) 0%	5 20% ⁴	40% 60%	80% 100%	

Responses			Count	%
5			0	0%
6			0	0%
7			0	0%
8			0	0%
Э		362	30%	
10		370	31%	
11		287	24%	
12			179	15%
Total Respo	nses		1,198 (N = 1	
5 - 0% 6 - 0% 7 - 0% 8 - 0% 9 -	30%			
10 -	31%			
11 -	24%			
12 -	15%			
121				



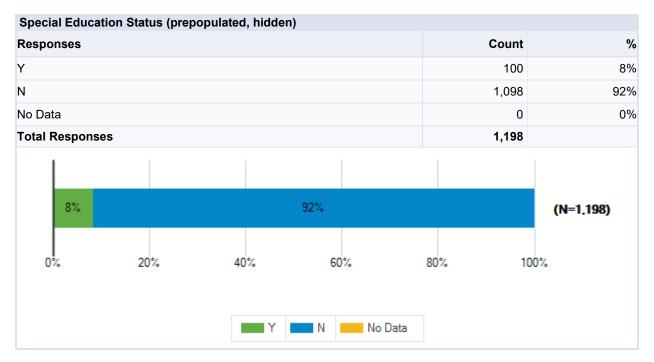


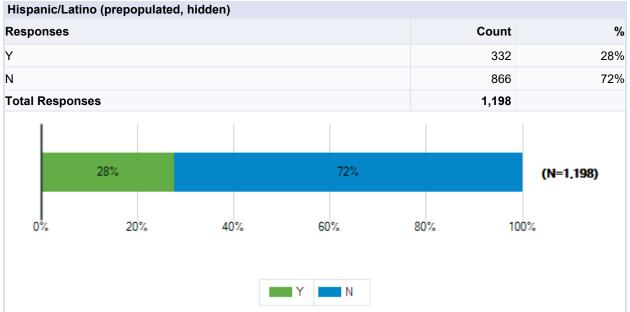
Language Spoken at Home(prepopulated, hidden)					
Responses	Count	%			
AFRIKAANS	1	0%			
AKAN	0	0%			
ALBANIAN, TOSK	0	0%			
AMHARIC	0	0%			
ARABIC	12	1%			
BALINESE	0	0%			
BENGALI	1	0%			
BOSNIAN	1	0%			
BURMESE	1	0%			
CAMBODIAN	0	0%			
CANTONESE	2	0%			
CEBUANO	0	0%			
CHAOCHOW/TEOCHIU	1	0%			
CHINESE	1	0%			
CROATIAN	0	0%			
CROW	0	0%			
CZECH	1	0%			
EFIK	0	0%			
ENGLISH	940	78%			
ESKIMO	0	0%			
ESTONIAN	0	0%			
ETHIOPIC	0	0%			
EWE	0	0%			
FARSI	1	0%			
FINNISH	0	0%			
FRENCH	3	0%			
FUKIEN/HOKKIEN	1	0%			
GERMAN	1	0%			
GUJARATI	1	0%			
HAINANESE	0	0%			
HAITIAN-CREOLE	0	0%			
НАККА	0	0%			
HAUSA	0	0%			
HEBREW	0	0%			
HINDI	1	0%			
HUNGARIAN	0	0%			
IBO/IGBO	4	0%			
ILONGGO	0	0%			

©2023 K12 Insight, LLC.

22-23 Climate Survey		
INDONESIAN	0	0%
ITALIAN	0	0%
JAPANESE	1	0%
KACHE	0	0%
KONKANI	0	0%
KOREAN	0	0%
KRIO	0	0%
KURDISH	1	0%
LAOTIAN	0	0%
LINGALA	0	0%
LITHUANIAN	0	0%
LUGANDA	0	0%
MALAY	0	0%
MALAYALAM	1	0%
MANDARIN	5	0%
MANDE	1	0%
MARATHI	0	0%
NATIVE AMERICAN LANGUAGES	0	0%
NEPALI	0	0%
NORWEGIAN	0	0%
No Data	0	0%
ORIYA	0	0%
OTHER LANGUAGES	3	0%
PANJABI	0	0%
PASHTO	0	0%
PILIPINO	11	1%
POLISH	1	0%
PORTUGUESE	1	0%
RUSSIAN	1	0%
SAMOAN	0	0%
SERBIAN	0	0%
SHANGHAI	0	0%
SHONA	0	0%
SIKKIMESE	0	0%
SINDHI	1	0%
SINHALESE	1	0%
SOMALI	1	0%
зотно	0	0%
SPANISH	153	13%
SWAHILI	3	0%
SWEDISH	0	0%

TAIWANESE/FORMOSAN/MIN NAN	0	0%
TAMIL	0	0%
TELUGU	2	0%
ТНАІ	0	0%
TIBETAN	0	0%
TIGRINYA	0	0%
TIWA	0	0%
TURKISH	2	0%
UKRAINIAN	0	0%
URDU	4	0%
VIETNAMESE	26	2%
YORUBA	6	1%
Total Responses	1,198	





Race/Ethnicity (prepopulated, hidden)		
Responses	Count	%
White	732	61%
Asian	137	11%
American Indian or Alaskan Native	44	4%
Black or African American	273	23%
Native Hawaiian or Other Pacific Islander	12	1%
Total Responses	1,198	
White Asian 11% American Indian or Alaskan Native Black or African American Native Hawaiian or Other Pacific Islander	61%	(N = 1.198)
0% 20% 40%	60% 8	30% 100%

